


Introduction Where does writing Start	2
Cool Ways of Playing to Learn	3
Developing Fine Motor Skills Tracing the lines Joining the dots	4
Fine Motor Development Clay Activities Gross Motor Development	11
Colouring directionality	
What can you learn with playdough?	12
A fine balance	16

Where does writing start...

- Writing starts with development of gross and fine motor skills
- ✓ Writing starts by playing in the sand, walking on a line, climbing a Jungle Jim
- ✓ Writing starts with pencil grip





/			In		Can			
The	man cat	sat	on	the	car mat.			
	hat	is	under	3	bed			
				ic	can	writ	e	
					the	yello	w	
					ran	cat		
	Free Mandalan Fan 1613 Teachern e	e Production - conce PSARD	hand 2017 Law	Γ	fast	1	_	
	_			_				
	Μ	у са	t rar	ı wit	h the	pan	copy he	re
		nt	KON		ith	+h0	ban	



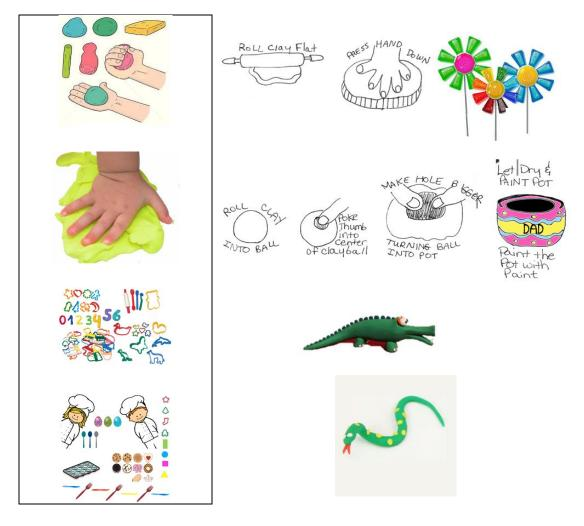


Muscle Development for Handwriting

Fine Motor Development

More activities can be found by searching the web: In the search bar type: 'clay activities or 'playdough activities'


One of the most enjoyable activities for children is playing with clay or playdough. They will roll and press and pull and stamp the clay in numerous activities but very seldom will the have an outcome. We have to guide them to produce a picture. There are a number of different 'tools' that they can use to cut and roll the playdough. Many of these can be found in the kitchen.







Play is a major part of a child's natural and holistic development and makes him/her a balanced learner. Can we think our man faculties go into riding a bicycle. The least consideration is reasoning.



1-2 - 3 - 4 - 5 - 6 - 7 - 8 - 9 - 10



Page²



Literacy



Towards writing

This Teachers Guide for Literacy and Writing includes

Gross and Fine Motor Development Activities with appropriate introductory exercises and suggestions

Prepared by Ahmad Ally



